PMEX UPDATE





The scrip is trading below its 200 DMA. The RSI resides at 38.

"魔"就点	GOLD					
1 DS 859,9	GOLD	RISK	Entry Stoploss		Take Profit	
*******	2,044.10	-0.15%	2058 - 2061	2,051.2	2070 - 2083	

The scrip is trading above its 200 DMA. The RSI resides at 70.

DREDIT	DIATIN	I INA	BUY				
PLATINUM	ium —	RISK	Entry	Stoploss	Take Profit		
0.0000	938.4	-0.13%	933.63 - 937.65	931.70	945.49 - 954.74		

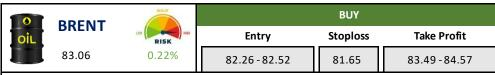
The scrip is trading above its 50 DMA. The RSI resides at 58.

	COPPER	67.610			
夏	COPPER	RISK	Entry	Stoploss	Take Profit
	3.84	0.10%	3.8208 - 3.8292	3.79	3.8511 - 3.872


The scrip is trading below its 200 DMA. The RSI resides at 63.

DOW	611110			
DOW DOW	RISK	Entry Stoploss		Take Profit
35,627	0.39%	35507 - 35565	35,388	35693 - 35734

The index is trading above its 50 DMA. The RSI resides at 71.




The scrip is trading below its 200 DMA. The RSI resides at 40.



The scrip is trading above its 50 MA (4-hourly). The RSI resides at 41.



The scrip is trading above its 200 DMA. The RSI resides at 70.



The scrip is trading below its 200DMA. The RSI resides at 44.



The index is trading above its 50 DMA. The RSI resides at 68.

Abbasi and Company (Private) Limited

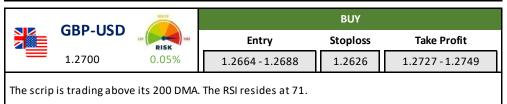
PMEX UPDATE



NASDAQ A							
NASDAQ	Entry	Stoploss	Take Profit				
16,060 0.22%	15998 - 16019	5998 - 16019 15,926 16097 - 163					
The index is trading above its 50 MA (4-hourly) . The RSI resides at 68.							

	USD-JPY					
	ו אנ-ענט	RISK	Entry	Stoploss	Take Profit	
	147.05	-0.13%	147.29 - 147.14	147.79	146.83 - 146.53	
The scrip	o is trading belov	v its 50 DMA. T	he RSI resides at 35.			

ELID LICD	MESTIN		BUY				
EUR-USD	RISK	Entry	Stoploss	Take Profit			
1.0970	0.02%	1.095 - 1.0964	1.0921	1.0996 - 1.1028			
The scrip is trading above its 200 DMA. The RSI resides at 69.							



Maior Headlines

Oil prices fall on weak demand indicators, China data

expected Chinese manufacturing data, but investors maintained caution ahead of an OPEC+ meeting where production cuts are expected. Brent crude futures fell 28 cents, or 0.3%, to \$82.90 a barrel by 0024 GMT, while U.S. West Texas Intermediate (WTI) crude futures fell 24 cents, or 0.3%, to \$77.68 a barrel, see more...

Gold prices perch at 6-month high as Fed pause bets grow

Gold prices rose slightly in Asian trade on Tuesday, sticking to a six-month high amid growing bets that the Federal Reserve will not raise interest rates any further. Anticipation of a slew of economic readings this week also kept safe haven demand for the yellow metal upbeat, as markets awaited more. see more...

Wall St ends slightly higher after mixed Fed statements

Oil prices fell in early Asian trade on Thursday on weaker-than- U.S. stocks ended with modest gains on Tuesday as investors parsed conflicting remarks from Federal Reserve officials, with upbeat consumer data providing some lift. All three major U.S. stock indexes lost momentum as the session progressed, but than-expected German and Spain inflation data weighed on ended the range-bound session in the green. "Even marathon runners have to pause, to take a breath and a drink of water. That doesn't mean the race is over," said Oliver Pursche see more.

Japanese Yen sticks to modest gains against USD, bulls turn GBP/USD attracts some buyers near 1.2700, US PCE data looms cautious ahead of US PCE data

The Japanese Yen (JPY) remains on the front foot against its American counterpart for the fifth successive day on Thursday amid expectations that the Bank of Japan (BoJ) will soon end its negative rate policy. The JPY bulls. see more...

EUR/USD remains capped under the 1.1000 mark, Eurozone HICP, US PCE eyed

The EUR/USD pair struggles to gain ground above 1.1000 during the early Asian trading hours on Thursday. The weakerthe Euro (EUR). Investors await the Italian, French, and Eurozone inflation data on Thursday for fresh impetus. The major pair currently. see more...

The GBP/USD pair attracts some buyers below the 1.2700 psychological mark during the early Asian session on Thursday. That being said, the softer US Dollar (USD) offers some support to the major pair. At press time, GBP/USD is trading near 1.2695, up 0.02% on the day. see more...

Abbasiand Company (Private) Limited

^{*} The risk meter is the graphical representation of the probability of the success of the trading signal.

ECONOMIC CALENDAR



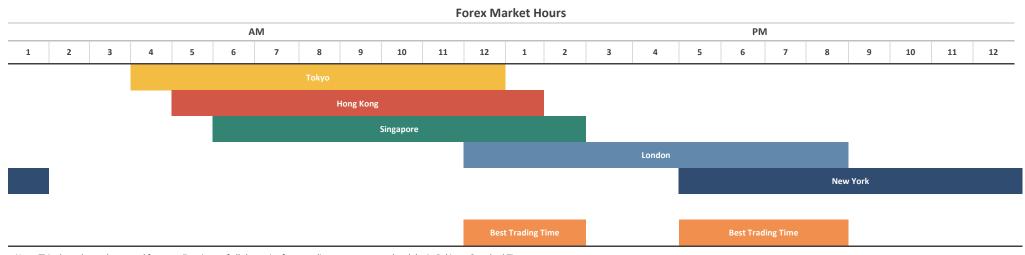
Event	Dates	Time	Currency	Importance	Actual	Forecast	Previous
Building Permits	27-Nov-23	6:00 PM	USD	High Volatility	1.498M	1.487M	1.471M
New Home Sales (Oct)	27-Nov-23	8:00 PM	USD	High Volatility	679K	721K	759K
CB Consumer Confidence (Nov)	28-Nov-23	8:00 PM	USD	High Volatility	102.0	101	102.6
GDP (QoQ) (Q3)	29-Nov-23	6:30 PM	USD	High Volatility			
					5.2%	4.9%	2%
Crude Oil Inventories	29-Nov-23	8:30 PM	USD	High Volatility	1.609M		8.701M
Manufacturing PMI (Nov)	30-Nov-23	6:30 AM	CNY	High Volatility		49.6	49.5
CPI (YoY) (Nov)	30-Nov-23	3:00 PM	EUR	High Volatility		2.8%	3%
Core PCE Price Index (YoY) (Oct)	30-Nov-23	6:30 PM	USD	High Volatility		3.5%	4%
Core PCE Price Index (MoM) (Oct)	30-Nov-23	6:30 PM	USD	High Volatility		0.2%	0%
Initial Jobless Claims	30-Nov-23	6:30 PM	USD	High Volatility		218K	209K
Pending Home Sales (MoM) (Oct)	30-Nov-23	8:00 PM	USD	High Volatility		-1.5%	1%
ISM Manufacturing PMI (Nov)	1-Dec-23	8:00 PM	USD	High Volatility		47.6	46.7
ISM Manufacturing Prices (Nov)	1-Dec-23	8:00 PM	USD	High Volatility		46.2	45.1
Fed Chair Powell Speaks	1-Dec-23	9:00 PM	USD	High Volatility			

Source: Investing.com

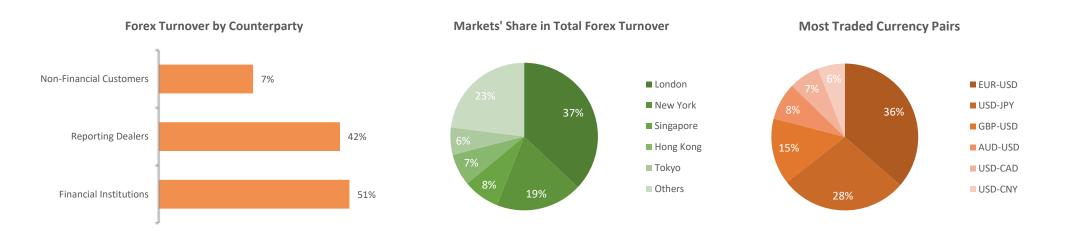
Abbasiand Company (Private) Limited

FOREX MARKETS' STATISTICS





Note: This chart shows the normal forex trading times of all the major forex trading centers across the globe in Pakistan Standard Time.



Sources: ACPL Research, Forexmarkethours, Dailyfx, Ig

Abbasiand Company (Private) Limited

DISCLAIMER

This report has been prepared by Abbasi and Company (Private) Limited and is provided for information purposes only. Abbasi and Company (Private) Limited (ACPL) is engaged in brokerage business of commodities futures in Pakistan and to provide the trading/ execution facility on Pakistan Mercantile Exchange (PMEX). There is risk of loss in trading in derivatives (futures). The author, directors and other employees of Abbasi and Company (Private) Limited and its affiliates cannot be held responsible for any loss in trading. Futures; futures on margin carries a high level of risk and may not be suitable for all investors. The high degree of leverage can work against the investor/ traders. Before deciding to invest in Commodity derivatives, you should carefully consider your investment objectives, level of experience, and risk appetite. The possibility exists that you could sustain a loss of some or all of your initial investment and therefore you should not invest money that you cannot afford to lose. You should be aware of all the risks associated with futures trading in commodities and other financial products. We take no responsibility for any loss made in investment on any instruments through us. In any event Abbasi and Company (Private) Limited, its affiliates, agents will not be liable to anyone for any loss made or action taken for investment/ trading. Abbasi and Company (Private) Limited, its affiliates, directors and employees cannot be held responsible for any loss in trading due to any problem in connectivity; failure of system; technical problem in the software or any other reason whatever.

All the reports/ recommendations/ trading calls/ opinions are advisory in nature and contains the opinions of the author, which are not to be construed as investment advices. The author, directors and other employees of Abbasi and Company (Private) Limited and its affiliates cannot be held responsible for the accuracy of the information presented herein or for the results of the positions taken based on the opinion

Derivatives trading involve substantial risk. The valuation of the underlying may fluctuate, and as a result, clients may lose their entire original investment. In no event should the content of this research report be construed as an express or an implied promise, guarantee or implication by, or from, Abbasi and Company (Private) Limited that you will profit or that losses can, or will be, limited in any manner whatsoever. Past results are no indication of future performance. The information provided in this report is intended solely for informative purposes and is obtained from sources believed to be reliable. Information is in no way guaranteed. No guarantee of any kind is implied or possible where projections of future conditions are attempted. Investments in securities market are subject to market risks, read all the related documents carefully before investing.

All rights reserved by Abbasi and Company (Private) Limited. This report or any portion hereof may not be reproduced, distributed, or published by any person for any purpose whatsoever. Nor can it be sent to a third party without prior consent of Abbasi and Company (Private) Limited. Action could be taken for unauthorized reproduction, distribution, or publication.

The research analyst, primarily involved in the preparation of this report, certifies that (1) the views expressed in this report accurately reflect his/her personal views about the subject commodity/index /currency pair and (2) no part of his/her compensation was, is or will be directly or indirectly related to the specific recommendations or views expressed in this report.

DISCLOSURE

Following exchange rates are used to convert investment and profit values:

- USD/PKR: 285.39
- JPY/PKR: 1.94

To arrive at our Target Price, Abbasi & Company (Private) Limited uses following methods:

- Technical Analysis
- Fundamental Analysis

Furthermore, profit and returns are inclusive of all expenses including PMEX Fee, ACPL Fee & Sales Tax

RESEARCH DISSEMINATION POLICY

Abbasi & Company (Private) Limited endeavors to make all reasonable efforts to disseminate research to all eligible clients in a timely manner through either physical or electronic distribution such as email, fax mail etc. Nevertheless, all clients may not receive the material at the same time.

PREPARED BY

Haroon Abdul Razzaq Phone: (+92) 42 38302028 Ext: 116

Email: haroon@abbasiandcompany.com

RESEARCH DEPARTMENT

6 - Shadman, Lahore Phone: (+92) 42 38302028; Ext: 116, 117 Email: research@abbasiandcompany.com web: www.abbasiandcompany.com

HEAD OFFICE

6 - Shadman, Lahore Phone: (+92) 42 38302028 Email: support@abbasiandcompany.com web: www.abbasiandcompany.com